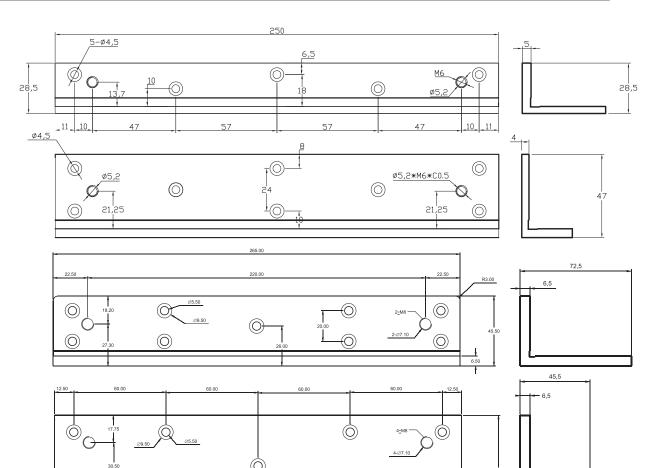
## L Bracket for Magnetic Lock With Water-Proof

## **Specification**

Model	Size(unit:mm)	Suitable For	Used With	Weight
BL600W	250Lx47Wx28.5H	Narrow door	MAG600W	0.2kg
BL1200W	265Lx72.5Wx45.5H	Narrow door	MAG1200W	0.48kg

BL600W

**BL1200W** 

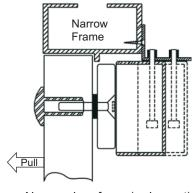


 $\bigcirc$ 

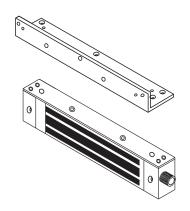
## Installation

- A. In case of the width of the door frame less than 42mm and there is not enough space ,L bracket is needed to be installed for the armature plate.
- B. Fix the L bracket on the door frame.
- C. Use the Allen key to fix the lock body the on the Z bracket.

 $\bigcirc$ 



Narrow door frame(swing out)



L Bracket(BL600W) Installation